FEATURES AND SPECIFICATIONS

The 1000Base-T RJ-45 Gigabit Ethernet SFP copper transceiver module is a high performance integrated duplex data link for bi-directional communication over Category 5 copper cable. The hot pluggable feature allows changing to and from another SFP compatible module without having to remove system power. Serial ID is included.

Molex's RJ-45 SFP module provides multiple customer friendly features. A link monitor detects loss of signals. The Serial ID allows individual identification of each SFP transceiver. An auto-power saving mode conserves energy. The centered RJ-45 modular jack conforms to a 1U rack for ease of installation. Design allows stacking side by side for increased density.

Features and Benefits

- 1000Base-T compliant module meets IEEE802.3z, ab, u specifications and is SFP MSA compliant
- Less than 1 Watt power requirement provides low heat output
- Zinc back shells provide improved EMI performance
- Auto-negotiation feature allows networking equipment to automatically determine and adjust to the required settings
- Automatic MDI crossover eliminates the need for crossover cables or crosswired (MDIX) ports
- Bail latch provides ease of extraction

Applications

- Networking
- Switches
- Routers

Specifications

Reference Information

Packaging: Box

Mates With: SFP Cage 73927 series

SFP Connector 74441 series

Electrical

Voltage: 3.3V Current: 285mA Power: 1 W max.


Physical

Diecast Backshell: Zinc PCB Thickness: .039"

Operating Temperature: 0 to +70°C



74741



ORDERING INFORMATION

Order No.	Description			
74741-0001	1000Base-T RJ-45 Gigabit Ethernet SFP Copper Transceiver, LOS Toggle			
74741-0002	1000Base-T RJ-45 Gigabit Ethernet SFP Copper Transceiver, LOS GND			

SFP 1000BASE-T RJ-45 OVERVIEW

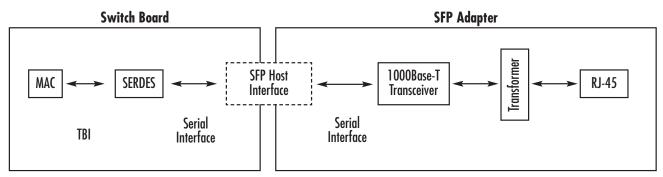


Figure 1. RJ-45 SFP 1000Base-T Application

SFP 1000BASE-T RJ-45 FEATURES

molex® 1000Base-T RJ-45 Gigabit **Ethernet SFP Copper Transceiver**

74741

SFP Mode

When the internal Giaabit Ethernet transceiver (PHY) is configured to SFP mode, the PHY interfaces directly with the host serial/deserial (SERDES) interface. The host interface transmits and receives serial data differentially at 1.25Gbps. The copper interface is full featured and advertises full/half duplex, and 1000Base-T wire speed.

Auto-Negotiation

The CAT-5 copper link negotiates according to the IEEE 802.3 Clause 28, and the SERDES interface negotiates using Clause 37. The two interfaces advertise 1000Base-T full-duplex, and master/slave relationships. The master establishes the time control from its local clock source. The slave however recovers the clock from the received data stream. The SFP application is limited to 1000Base-T wire speed only. Auto-Negotiation on the SERDES link is always restarted when a change is detected on copper link.

The SFP 1000Base-T features a Serial Interface (SerDes) Auto-Negotiation Bypass mode. This mode disables auto-negotiation after 200ms of unsuccessful attempts with the host, without the need for manually configuring the auto-negotiation parameters. The Molex SFP 1000Base-T module will transmit data with auto-negotiation disabled.

Automatic MDI Crossover

The SFP 1000Base-T transceiver performs a MDI crossover during Auto-Negotiation eliminating the need for crossover cables or cross-wired (MDIX) ports.

Automatic Polarity Correction

Should the polarity of receive signals inadvertently become reversed, the SFP 1000Base-T will automatically correct them based on the sequence of idle signals received

Auto Power Savings Mode

When the copper link is lost, the SFP automatically enters a low power mode reducing the chip power requirements. Full power mode resumes once the copper link is re-established.

Serial ID

Serial identification is implemented on the SFP 1000Base-T transceiver. The serial protocol uses a two-wire I2C interface.

Software Reconfigurable

The SFP 1000Base-T is hardware configured on powerup. The configuration can be changed by a register write via a two-wire bus (12C) at any time. For further detail, refer to the Molex SFP 1000Base-T software configuration application note.

AUTO-NEGOTIATION SUMMARY

Auto-Negotiation Features Implemented:

General:

- SERDES Auto-Negotiation is restarted when a change is detected on the copper link
- Auto power savings mode when copper link is lost

Copper RJ-45 Interface:

- Auto-Negotiation
- Copper SFP speed 1000Base-T
- Full duplex
- Automatic MDI Crossover
- Master/slave relationships
- Pause flow control
- Software reconfigurable

Host SERDES Interface:

- Differential SERDES interface at 1.25Gpbs
- Master/slave relationships
- SERDES recovers the clock from the received data stream
- Pause flow control



Module Specifications - Recommended Operating Conditions

74741

PARAMETERS	SYMBOL	MIN	TYP	MAX	UNITS	NOTES
Storage Temperature	Tstg	-40		85	°(
Ambient Operating Temperature	Ta	0		70	°(
Supply Voltage	V _{DD} R, V _{DD} T	3.13	3.3	3.47	Vdc	Vcc-ground
Supply Current	lcc		285	300	mA	
Surge Current	Isurge			TBD	mA	Surge above steady state value
SFP Host Serial Interface (TX/RX)						
Data Input/Output Type			-			LVDS, AC coupled
			100			
Impedance (SERDES Interface)			100		ohms	Differential
Transmitter (Input to SFP)						
Input Voltage		400		2400	mVpp	
Receiver (Output to SERDES)						
Output Voltage		875		1525	mVpp	
Max Off Voltage				170	mVpp	
Rise Time, 20%-80%		100		200	ps	
Total Jitter			80	120	ps	
Skew			15	30	ps	

IMPEDANCE MATCHING AND POWER SUPPLY FILTERING

The SFP transceiver module's signal inputs/outputs are AC coupled and internally terminated to 100 ohms (TD+, TD-, RD+, RD-). Each leg of the differential pair is equally matched in length to reduce signal skew.

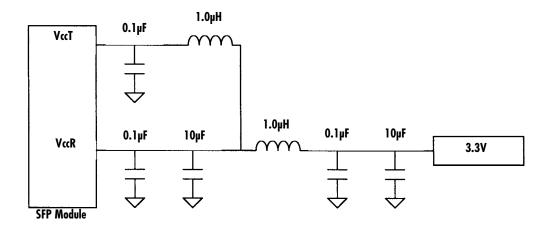


Figure 2. Recommended Host Board Supply Filtering Network



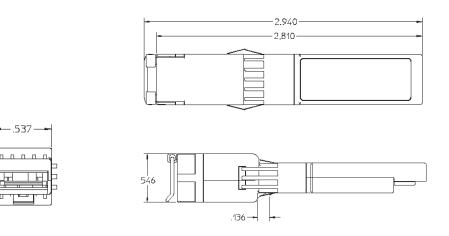
SFP Host Connect Electrical Interface, Pin Descriptions

74741

PIN	NAME	DESCRIPTION		
PIN 1	GND	Ground		
PIN 2	TX_FAULT	This pin is internally tied to transmit ground. TX_Fault is not implemented.		
PIN 3	TX_DISABLE	Low for normal operation. Active high input which disables the transmitter output. 5.1K pull-up on module.		
PIN 4	MOD_DEF(2)	Signal SDA (Data) of the two-wire serial ID interface.		
PIN 5	MOD_DEF(1)	Signal SCL (Clock) of the two-wire serial ID interface.		
PIN 6	MOD_DEF(0)	This pin is internally tied to transmit ground.		
PIN 7	Rate select	This pin is floating. Rate select is not implemented.		
PIN 8	LOS	See part description for details (below)		
PIN 9	GND	Ground		
PIN 10	GND	Ground		
PIN 11	GND	Ground		
PIN 12	RD-	Differential receiver outputs. User to terminate to 100 ohms differential at host. (AC coupled)		
PIN 13	RD+	Differential receiver outputs. User to terminate to 100 ohms differential at host. (AC coupled)		
PIN 14	GND	Ground		
PIN 15	VCC	3.3V Power		
PIN 16	VCC	3.3V Power		
PIN 17	GND	Ground		
PIN 18	TD+	Differential transmitter inputs. Internally terminated to 100 ohms differential at host. (AC coupled)		
PIN 19	TD-	Differential transmitter inputs. Internally terminated to 100 ohms differential at host. (AC coupled)		
PIN 20	GND	Ground		

Part No.	Options	Part No.	Options
	Auto Negotiation On		Auto Negotiation On
74741-0001	Auto Negotiation Bypass	74741-0002	Auto Negotiation Bypass
	■ LOS Toggle		■ LOS GND

SFP 1000BASE-T DIMENSIONS



Americas Headquarters Lisle, Illinois 60532 U.S.A.

1-800-78MOLEX amerinfo@molex.com Far East North Headquarters

Yamato, Kanagawa, Japan 81-462-65-2324 feninfo@molex.com **Far East South Headquarters** Jurong, Singapore

Jurong, Singapore 65-6-268-6868 fesinfo@molex.com European Headquarters

Munich, Germany 49-89-413092-0 eurinfo@molex.com Corporate Headquarters

2222 Wellington Ct. Lisle, IL 60532 U.S.A. 630-969-4550 Fax:630-969-1352